

Special Survey on Vacant Faculty Positions for Academic Year 2011-2012

Di Fang, PhD, Director of Research and Data Services Yan Li, MA, Research Assistant



ADVANCING HIGHER EDUCATION IN NURSING



2011-2012 Faculty Vacancy Survey - Overview

Since 2000, AACN has collected data from schools of nursing to assess the current state of the nurse faculty shortage. The Faculty Vacancy survey collects data on budgeted but unfilled full-time faculty positions by rank, tenure, and level of teaching.

Response Rate
Overall – 74.6%
Member – 78.8%
Non-Member – 53.1%



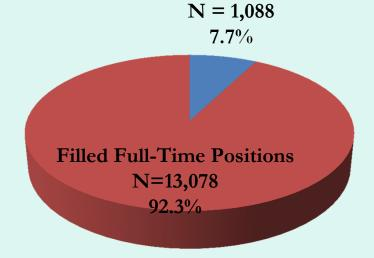
ADVANCING HIGHER EDUCATION IN NURSING



Number and Percent of Filled Full-Time Positions and Vacancies for Academic Year 2011-2012

Number of Schools Responding: 603 (534 or 88.6% of AACN Membership)

- Total Full-Time Budgeted Positions: 14,166
- Total Number of Full-Time Vacancies: 1,088 (7.7%)
- Total Number of Filled Full-Time Positions: 13,078 (92.3%)
- Mean Number of Full-Time Vacancies: 1.8 per school
- Range of Number of Full-Time Vacancies: 1 to 16
- Number of Schools with No Full-Time Vacancies, BUT NEED additional faculty: 104
- Number of Schools with No Full-Time Vacancies, that do NOT need additional Faculty: 145



Full-Time Vacancies

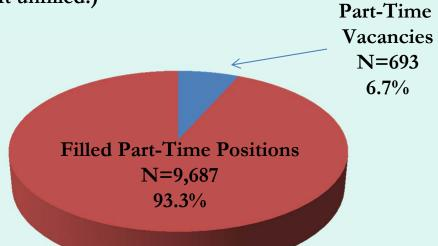


ADVANCING HIGHER EDUCATION IN NURSING

American Association ber and Percent of Filled Part-Time Positions and Vacancies

for Academic Year 2011-2012

- Total Part-Time Budgeted Positions: 10,380
- Total Number of Part-Time Vacancies: 693 (6.7%)
- Total Number of Filled Part-Time Positions: 9,687 (93.3%)
- Mean Number of Part-Time Vacancies: 1.1 per school
- Range of Number of Part-Time Vacancies: 1-16
- Within those schools reporting vacancies, the vacancy rate was 11.5% (693 faculty positions left unfilled.)

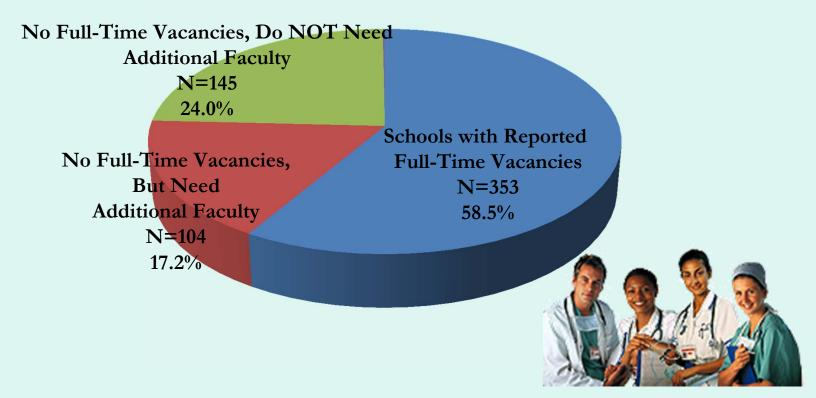




ADVANCING HIGHER EDUCATION IN NURSING

American Association

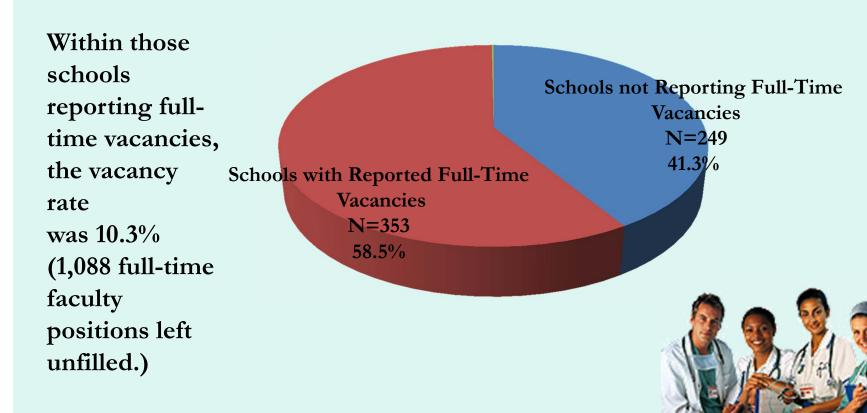
of Colleges of Nursing Number and Percent of Schools With and Without Vacant Full-Time Positions **N**=603 (Response Rate=74.8%)



ADVANCING HIGHER EDUCATION IN NURSING



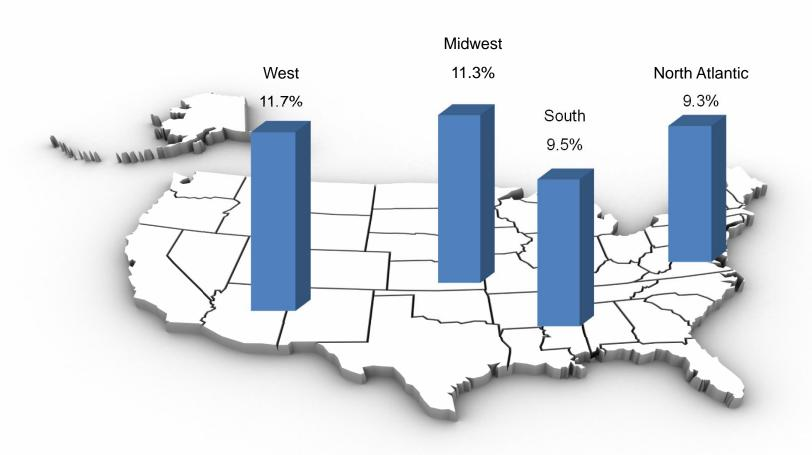
Number and Percent of Full-Time Vacancies for Academic Year 2011-2012



ADVANCING HIGHER EDUCATION IN NURSING

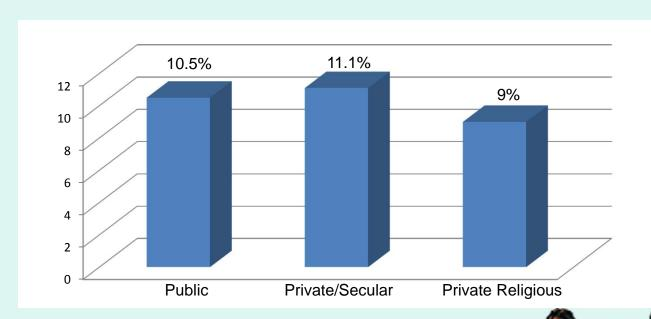


Full-Time Vacancy Rate by Region in Schools Reporting Vacancies for Academic Year 2011-2012





Full-Time Vacancy Rate by Institutional Type in Schools Reporting Vacancies for Academic Year 2011-2012

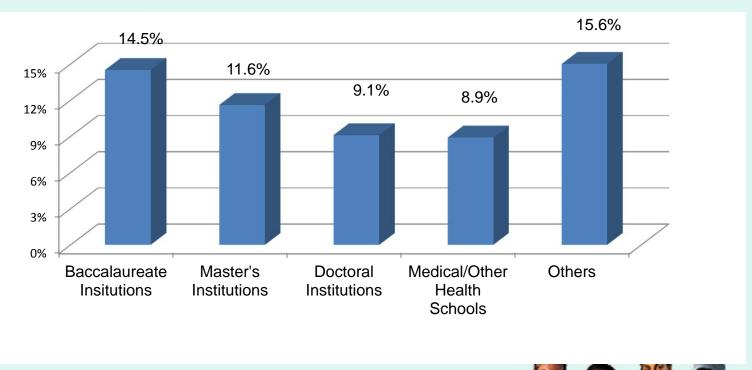


ADVANCING HIGHER EDUCATION IN NUR

American Association

of Colleges of Nursing

Full-Time Vacancy Rate by Carnegie Classifications in Schools Reporting Vacancies for Academic Year 2011-2012



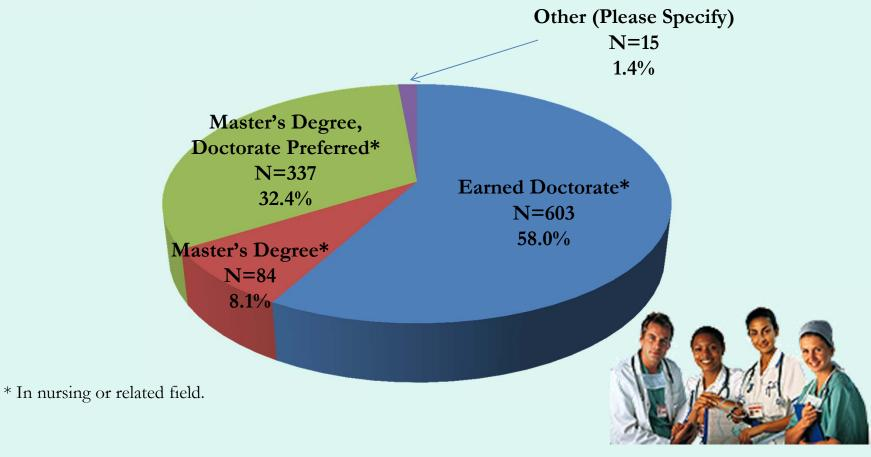


ADVANCING HIGHER EDUCATION IN NURSING

American Association

of Colleges of Nursing Selected Characteristics of Full-Time Vacant **Faculty Positions for** Academic Year 2011-2012

Degree Requirements (Valid N=1,039)

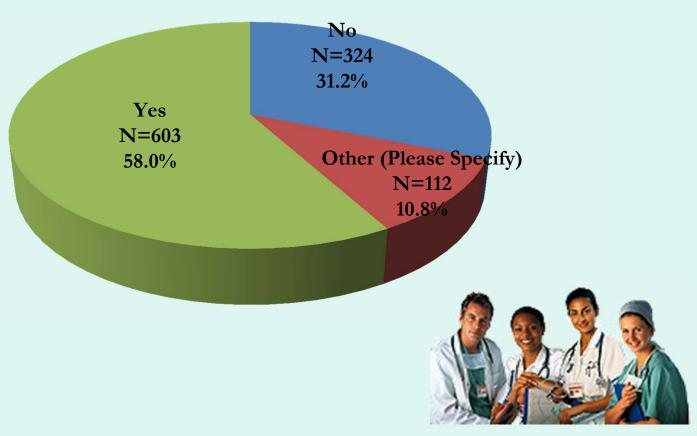


ADVANCING HIGHER EDUCATION IN NURSING



Selected Characteristics of Full-Time Vacant Faculty Positions for Academic Year 2011-2012

Tenure Track (Valid N=1,039)

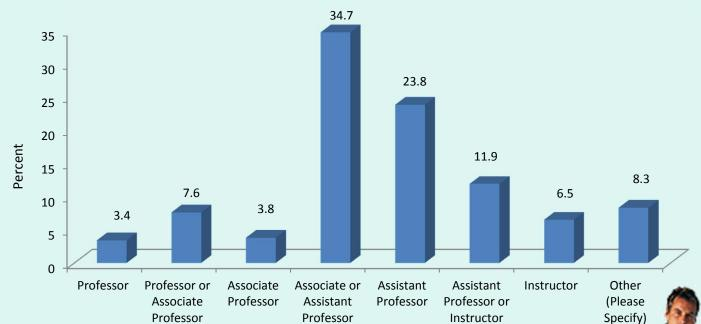


ADVANCING HIGHER EDUCATION IN NURSING

American Association
of Colleges of Nursing

Selected Characteristics of Vacant Full-Time Faculty Positions for Academic Year 2011-2012

Incoming Level of Appointment (Valid N=1,039)

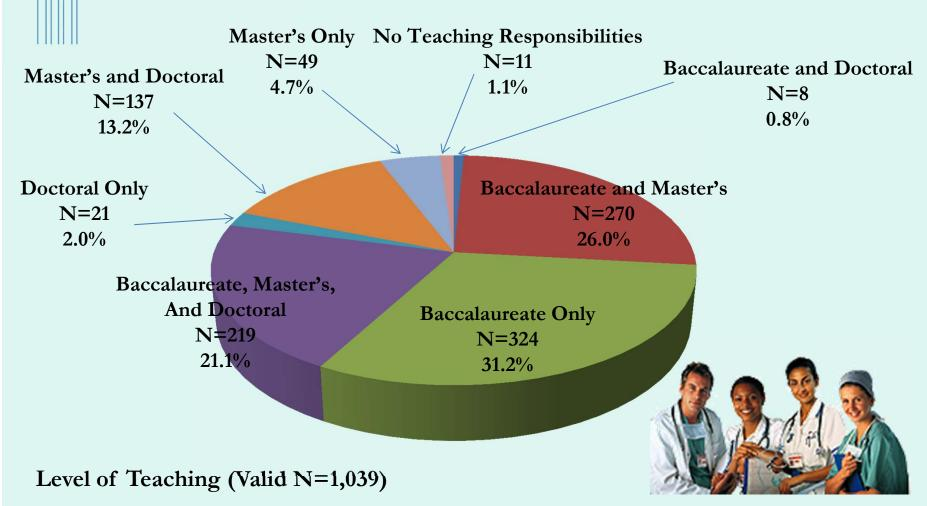


Only 7.3% of vacant full-time positions had 50 percent or more of one's effort devoted to administrative responsibilities.

ADVANCING HIGHER EDUCATION IN NURSING

American Association
of Colleges of Nursing

Selected Characteristics of Vacant Full-Time Faculty Positions for Academic Year 2011-2012



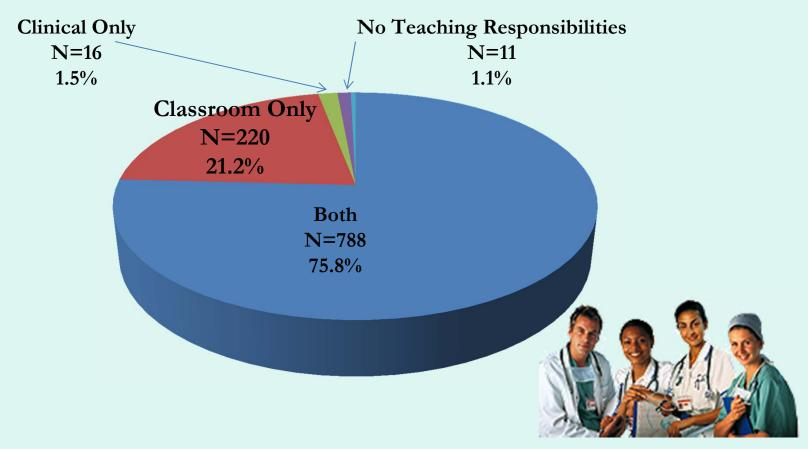
ADVANCING HIGHER EDUCATION IN NURSING

American Association

of Colleges of Nursing

Selected Characteristics of Vacant Full-Time Faculty Positions for Academic Year 2011-2012

Teaching Responsibilities (Valid N=1,039)



ADVANCING HIGHER EDUCATION IN NURSING



Major Reasons Precluding Schools of Nursing from Hiring Additional Full-Time Faculty for Academic Year 2011-2012

(Valid N=104 Schools with no vacant positions but need more)

- Insufficient funds to hire new faculty (72.1%)
- Unwillingness of administration to commit to additional full-time positions (50.0%)
- Inability to recruit qualified faculty because of competition for jobs with other marketplaces (33.7%)
- Qualified applicants for faculty positions are unavailable in our geographic area (24.0%)





Most Critical Issues Faced by Schools of Nursing Related to Faculty Recruitment and Retention (N=603)

- Limited pool of doctorally prepared faculty (31.3%)
- Noncompetitive salaries (26.7%)
- Finding faculty with the right specialty mix (18.4%)
- Finding faculty willing/able to teach clinical courses (5.3%)
- Finding faculty willing/able to conduct Research (4.6%)
- High faculty workload (3.2%)

